C SERIES

RACK AND PINION ACTUATORS



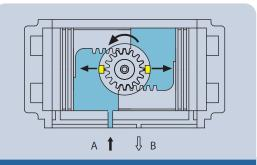


Amrēsist*

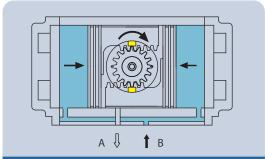
Mode of Operation



Double Acting

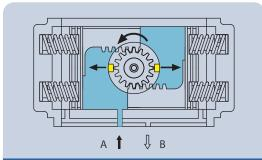


By supplying air to Port A, pressure is applied to the center chamber and forces the dual pistons outward. Linear piston force is transferred via gear racks to the pinion gear, causing the pinion to turn counterclockwise while the air is being exhausted from Port B.

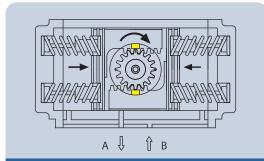


By supplying air to Port B, pressure is applied to the outside chamber and drives the dual pistons inward. The action causes the pinion to turn clockwise while the air is being exhausted from Port A.

Spring Return (Fail clockwise shown)



By supplying air to Port A, pressure is applied to the center chamber, forcing the dual pistons outward, compressing the springs in the outside chambers to produce a counterclockwise rotation. Exhaust air exits at Port B.

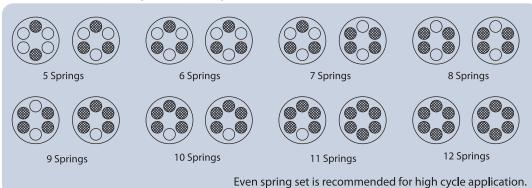


Upon loss of air pressure, the stored energy in the compressed springs forces the pistons inwards producing rotary motion with exhaust air exiting at Port A. This "fail safe" position is held by spring force until air pressure reapplied to Port A.

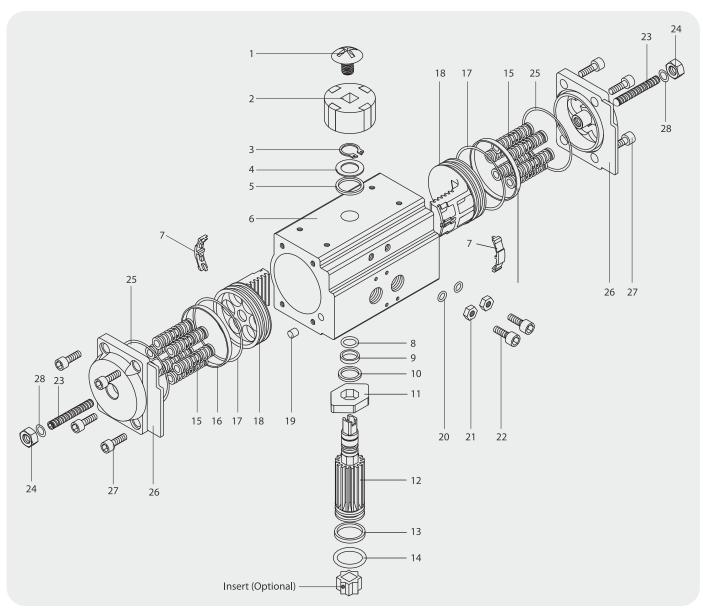
Installation of Springs for Spring Return Actuator



Epoxy Coated Pre-loaded Springs





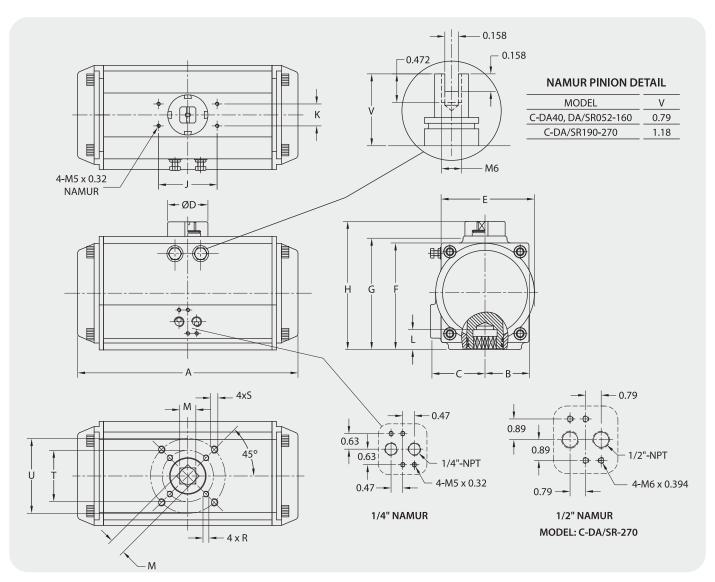


No.	Part Description	Qty.	Material
1	Indicator Cap Screw	1	Plastic / Stainless Steel
2	Position Indicator	1	Plastic (ABS)
3	Pinion Snap Ring	1	Stainless Steel 300 Series
4	Thrust Washer	1	Stainless Steel 300 Series
5	Thrust Bearing	1	Polyoxymethylene (Delrin)
6	Body	1	Hard Anodized Aluminum
7	Piston Guide	2	Polyoxymethylene (Delrin)
8	O-ring (Pinion Top)	1	NBR
9	Bearing (Pinion Top)	1	Polyoxymethylene (Delrin)
10	Inside Washer	1	Polyoxymethylene (Delrin)
11	Cam	1	Alloy Steel/ASTM 1045
12	Pinion (Drive Shaft)	1	Nickel Plated Alloy/ASTM 1045
13	Bearing (Pinion Bottom)	1	Polyoxymethylene (Delrin)
14	O-ring (Pinion Bottom)	1	NBR

No.	Description	Qty.	Materia l
15	Spring (Cartridge)	0~12	High Alloy Spring Steel
16	Bearing (Piston)	2	Polyoxymethylene (Delrin)
17	O-ring (Piston)	2	NBR
18	Piston	2	Die-Cast Aluminum/Anodized
19	Plug	2	NBR
20	O-ring (Adjust Screw)	2	NBR
21	Stop Nut (Adjust Screw)	2	Stainless Steel 300 Series
22	Adjust Screw	2	Stainless Steel 300 Series
23	End Adjust Screw	2	Stainless Steel 300 Series
24	End Adjust Screw Nut	2	Stainless Steel 300 Series
25	O-ring (End Cap)	2	NBR
26	End Cap	2	Aluminum/Anodized/Polyester Coated
27	End Cap Screw	8	Stainless Steel 300 Series
28	End Adjust Screw O-Ring	1	NBR

Amrēsist*

Dimensions



Unit: inch

Model	Α	В	c	D	E	F	G	Н	J	K	L	М	R	S	T *	U
C-DA40	4.81	1.44	1.13	1.58	2.05	2.36		3.15	3.15	1.18	0.55	0.43	M5 x 8	M6 x 10	F03/1.417	F05/1.969
C-DA/SR052	5.79	1.18	1.63	1.58	2.56	2.58	2.83	3.62	3.15	1.18	0.55	0.43	M5 x 8	M6 x 10	F03/1.417	F05/1.969
C-DA/SR063	6.61	1.42	1.85	1.58	2.83	3.19	3.44	4.23	3.15	1.18	0.71	0.55	M6 x 10	M8 x 13	F05/1.969	F07/2.756
C-DA/SR075	7.24	1.65	2.09	1.58	3.19	3.70	3.92	4.70	3.15	1.18	0.71	0.55	M6×10	M8 x 13	F05/1.969	F07/2.756
C-DA/SR083	8.03	1.81	2.24	1.58	3.62	3.88	4.28	5.07	3.15	1.18	0.83	0.67	M6 x 10	M8 x 13	F05/1.969	F07/2.756
C-DA/SR092	10.31	1.97	2.30	1.58	3.86	4.37	4.60	5.39	3.15	1.18	1.02	0.67	M6×10	M8 x 13	F05/1.969	F07/2.756
C-DA/SR105	10.55	2.26	2.52	1.58	4.31	4.82	5.24	6.02	3.15	1.18	1.02	0.87	M8 x 13	M10 x 16	F07/2.756	F10/4.016
C-DA/SR125	11.65	2.66	2.93	2.17	5.02	5.73	6.10	6.89	3.15	1.18	1.38	0.87	M8 x 13	M10×16	F07/2.756	F10/4.016
C-DA/SR140	15.35	2.95	3.03	2.17	5.41	6.33	6.75	7.54	3.15	1.18	1.38	1.06	M10 x 16	M12 x 20	F10/4.016	F12/4.921
C-DA/SR160	18.03	3.43	3.43	2.17	6.22	7.24	7.76	8.54	3.15	1.18	1.77	1.06	M10 x 16	M12 x 20	F10/4.016	F12/4.921
C-DA/SR190	20.79	4.06	4.06	3.15	7.44	8.50	9.06	10.24	5.12	1.18	2.16	1.42	M12 x 20	M16 x 25	160/90	F14/5.512
C-DA/SR210	22.20	4.45	4.45	3.15	8.27	9.27	10.04	11.22	5.12	1.18	2.16	1.42	M12 x 20	M16 x 25	160/90	F14/5.512
C-DA/SR240	23.70	5.12	5.12	3.15	9.65	10.39	11.38	12.56	5.12	1.18	1.97	1.81	M16 x 25	M20 x 25	180/100	F16/6.496
C-DA/SR270	27.80	5.79	5.79	3.15	10.75	11.77	12.83	14.01	5.12	1.18	1.97	1.81	M16 x 25	M20 x 25	180/100	F16/6.496

 $^{\,^*\,}T$ Dimesion may be an ISO or rectangular metric pattern (in $\,$ mm) as shown.

Technical Data



Spring Return Actuators Output Torque (lbf-in)

						Outpu	ıt Air to	Spring								Spring	Return
Air Pressure	(PSI)	4	10	5	50	6	50	7	70	8	30	9	90	10	00	Out	
	Spring	0°	90∘	0°	90°	0°	90°	0°	90°	0°	90°	0°	90∘	0°	90∘	90∘	0°
Actuator Type	No.	Start	End	Start	End	Start	End	Start	End	Start	End	Start	End	Start	End	Start	End
	5	55	37	77	58											55	38
	6	48	24	70	46	94	78									66	45
	7	39	13	61	34	90	67	120	89							77	52
C-SR52	8]	53	20	84	55	113	78	140	114					87	60
C-3N32	9]	44	8	76	44	105	67	133	104	160	132			98	67
	10					68	33	98	57	126	94	153	122			109	75
	11]]]	60	21	91	46	119	84	146	113	172	140	120	82
	12							83	36	112	74	139	95	166	130	131	90
	5	111	75	153	116	204	137									92	61
	6	98	55	138	95	191	152	242	205							111	72
	7	84	35	127	73	179	133	229	187							129	85
C-SR63	8			111	52	167	114	218	169	267	220	315	269			148	97
C 31103	9]			154	95	206	151	255	203	304	253			166	109
	10					132	75	195	133	244	186	293	236	341	286	185	121
	11]]]]	l	184	115	234	169	283	220	330	270	203	133
	12							171	97	222	152	271	204	320	254	222	145
	5	141	103	197	158	270	235									128	93
	6	121	74	176	128	251	208	321	280							154	112
	7	101	47	155	99	232	182	303	256							179	131
C-SR75	8]	133	69	211	155	284	231	352	301	418	369			205	149
C-311/3	9]]]	192	129	266	206	335	278	402	347			231	168
	10]]		174	102	246	181	318	254	386	324	451	391	256	187
	11							231	157	301	231	369	301	435	369	282	205
	12							213	132	284	207	353	278	419	346	308	224
	5	227	157	317	244	428	364									204	140
	6	196	112	285	196	400	321	508	434							244	168
	7	166	67	252	151	371	279	481	395							285	196
C-SR83	8			221	103	342	237	454	355	560	466	663	572			326	224
C-31(03	9					313	192	426	316	534	429	638	536			367	252
	10					284	152	400	276	508	391	613	500	715	605	407	280
	11							373	237	483	353	588	464	691	570	448	308
	12							345	198	456	316	563	428	667	536	489	336
	5	322	214	450	338	612	511	1	l			l				304	207
	6	277	148	403	269	569	449	725	612							365	248
	7	231	80	355	197	526	385	685	553							426	289
C-SR92	8		l	319	128	484	323	646	495	799	655	947	808			487	331
C 31192	9					441	260	606	436	761	599	911	755			548	372
	10					399	197	566	377	723	543	874	700	1022	853	608	413
	11							525	318	685	487	837	647	986	801	669	454
	12							486	260	647	432	800	593	950	749	730	496
	5	497	325	687	508	921	760									436	280
	6	435	229	622	407	862	670	1088	908							523	336
	7	374	133	559	308	805	580	1035	824							610	392
C-SR105	8			494	208	747	490	980	740	1203	974	1419	1198			697	448
Contros	9]]		689	400	927	656	1152	894	1370	1122			784	504
	10					631	306	872	569	1100	811	1320	1041	1535	1264	871	560
	11							818	487	1048	733	1270	966	1486	1191	958	616
	12							764	406	997	656	1221	892	1439	1119	1045	672

Operating Conditions

Operating Media:

Dry and lubricated air, or non-corrosive gas. The maximum particle diameter must be less than 30 $\,\mu m.$

• Air Supply Pressure:

The minimum supply pressure is 40 psig. The maximum supply pressure is 150 psig.

Operating Temperature:

Standard (NBR O-ring): -4 °F to 175 °F. Low Temperature (LNBR O-ring): -39 °F to 175 °F. High Temperature (Viton O-ring): 5 °F to 300 °F.

• Stroke Adjustment:

Pinion stops allow $\pm 5^{\circ}$ adjustment at 0° and 90° . Extended end cap stops allow adjustment over entire cycle range.



Technical Data

Spring Return Actuators Output Torque (lbf-in)

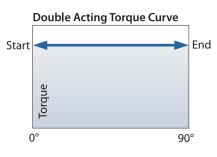
						Outpu	ıt Air to	Spring								Spring	Retur
Air Pressure ((PSI)	4	.0	5	0	6	50	7	70	8	30	9	0	1	00		put
7 III T TESSATE (<u> </u>	0°	900	0°	90°	0°	90°	0°	90°	0°	90°	0°	900			900	0
Actuator Type	Spring No.	Start	End	Start	End	Start	End	Start	End	Start	End	Start	End				En
	5	712	453	1000	729	1358	1115	Start	Liid	Start	Liid	Start	Liid	Start	LIIG		46
	6	610	305	893	574	1263	976	1608	1340								55
	7	509	148	787	410	1167	828	1519	1202								64
		309		681	255	1071	689	1429	1072	1770	1429	2100	1772				74
C-SR125	8			001		976	541	1340	934	1685	1298	2018	1645	100 Other control 0° 90° 90° Start End Start 698 832 971 1110 1249 1249 2264 1865 1387 2184 1742 1530 2105 1626 1665 3906 3247 2283 3776 3051 2510 3645 2855 2741 40 2212 2581 2949 3321 2949 5776 4624 4056 5559 4305 4422 2737 3287 3834 4380 4927 9936 8269 5473 9936 8269 5473 9632 7798 6020 9327 7327 6566 3363 4036 4708 11617 9856 7399 11197 9276 8071 4902 5885 12038 10436 6726		83	
	10						402	1251	804	1600	1174	1936	1526	2264	1065		92
	1					880	402				1043	.		L			
	11							1161	666	1514	919	1854	1399				10
	12	1246	022	1727	1206	2246	1040	1072	536	1429	919	1772	1280	2105	1020		11
	5	1246	823	1737	1296	2346	1948	2770	2221								75
	6	1082	573	1566	1035	2192	1713	2778	2331								90
	7	916	324	1392	773	2035	1478	2631	2112								10
C-SR140	8			1218	512	1878	1244	2485	1892	3063	2498	3624	3080				12
	9					1713	1009	2331	1673	2916	2290	3483	2879				13
	10					1557	765	2185	1446	2777	2073	3348	2670				15.
	11							2039	1226	2638	1864	3214	2468				16
	12							1892	1007	2498	1655	3080	2267	3645	2855		18
	5	1877	1212	2640	1943	3592	2966										12
	6	1609	805	2359	1518	3340	2583	4256	3549								14
	7	1332	398	2069	1093	3079	2200	4012	3192								17
C-SR160	8			1789	667	2826	1818	3777	2022	4680	3782	5556	4691			2949	19
C 511100	9					2566	1435	3533	2477	4448	3442	5332	4363			3321	22
C-SR160	10					2313	1052	3297	2120	4223	3102	5116	4034	5986	4935	3691	24
	11							3062	1771	3999	2769	4900	3714	5776	4624	4056	27
	12							2818	1413	3767	2429	4676	3386	5559	4305	4422	29
	5	3228	2164	4457	3345	5957	4957									2737	17
	6	2839	1563	4051	2717	5592	4392	7041	5921							3287	21
	7	2451	962	3645	2088	5227	3827	6700	5393							3834	24
C CD100	8			3239	1460	4861	3261	6359	4865	7789	6366	9180	7808			4380	28
C-3K190	9					4496	2696	6018	4337	7464	5863	8867	7323			4927	31
	10					4131	2131	5677	3809	7139	5360	8554	6838	9936	8269	5473	35
	11							5336	3281	6814	4858	8240	6354	9632	7798	6020	38
	12							4995	2753	6490	4355	7927	5869	9327		6566	42
	5	3801	2774	5327	4254	7227	6262										24
	6	3265	2035	4767	3481	6723	5566	8552	7472								29
	7	2728	1295	4206	2707	6218	4870	8081	6822								34
	8			3645	1934	5714	4174	7610	6172	9413	8044	11164	9844				38
C-SR210	9				! ? !	5209	3479	7139	5523	8965	7426	10731	9247				43
						4705								12038	10436		1
	10					77.03	2783	6668	4873	8516	6807	9866	8651 8054				53
	12							5726	3574	7619	5569	9434	7457				58
	5	5373	3977	7571	6111	10332	9018	3720	33/4	7019	3309	3434	7437	11197	9270		36
				7571	6111			12220	10761								43
	6 7	4578	2895	6739	4979	9584	8001	12239	10761								
	 	3773	1822	5898	3858	8827	6992	11533	9819	12451	11570	15000	14104				50
C-SR240	8			5066	2727	8079	5975	10834	8869	13451	11579	15989	14184				58
						7323	4957	10128	7919	12778	10674	15340	13312	17006	15024		65
	10					6575	3948	9429	6976	12113	9777	14699	12446	h			72
	11							8731	6026	11448	8872	14057	11574				79
	12			4.5		4.00		8024	5076	10775	7967	13408	10701	15966	13335		87
	5	8786	6576	12163	9852	16289	14210										49
	6	7695	5050	11022	8257	15263	12775	19256							[59
	7	6612	3514	9891	6652	14245	11332	18306	15585						ļ	9744	69
C-SR270	8			8750	5057	13219	9897	17348	14245	21286	18332	25109				11132	79
C 3112/0	9		l	l		12193	8453	16389	12897	20374	17048	24229	21023	[[12527	89
	10					11167	7018	15431	11557	19461	15771	23349	19792	27156	23699	13914	99
	11							14473	10209	18548	14487	22469	18554	26300	22496	15310	108
	12	1	1	1		1		13523	8869	17643	13211	21597	17324		21300	16697	118

Technical Data

Amrēsist*

Double Acting Actuators Output Torque (lbf-in)

MODEL	Air Pressure (Psig)													
MODEL	40	50	60	70	80	90	100	110	120					
C-DA40	55	71	85	100	115	129	142	157	171					
C-DA52	97	122	146	171	195	219	244	268	292					
C-DA63	178	223	267	313	356	401	446	490	535					
C-DA75	245	306	368	430	490	551	613	674	735					
C-DA83	383	476	574	671	766	861	957	1053	1149					
C-DA92	551	689	827	967	1103	1240	1378	1516	1654					
C-DA105	808	1009	1211	1416	1615	1817	2019	2221	2423					
C-DAI25	1225	1532	1833	2149	2450	2757	3063	3369	3676					
C-DA140	2088	2611	3133	3662	4177	4699	5221	5743	6265					
C-DA160	3249	4061	4873	5697	6497	7309	8122	8934	9746					
C-DAI90	5198	6497	7797	9115	10396	11695	12995	14294	15594					
C-DA210	6497	8122	9746	11394	12995	14619	16243	17868	19492					
C-DA240	9398	11753	14097	16480	18796	21151	23495	25850	28194					
C-DA270	14282	17856	21430	25046	28565	32139	35712	39286	42859					



Weight (lbs)

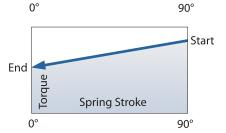
_														
MODEL	40	52	63	75	83	92	105	125	140	160	190	210	240	270
C-DA	2	3	4	6	7	10	13	19	25	36	70	76	106	163
C-SR		3	4	6	7	12	14	22	29	44	78	85	135	216



Air Stroke

Maximum Air Consumption (cu. inches) Per Stroke

Model Action	52	63	75	83	92	105	125	140	160	190	210	240	270
CCW	7.3	12.9	18.3	26.2	39.1	58.0	97.6	152.5	225.7	359.9	457.5	671.2	1037.5
CW	9.7	14.1	20.7	28.7	44.6	53.7	85.4	134.2	195.2	329.4	457.5	549.3	854.4



Actuator Cycle Speed (sec.)

Action	Model	52	63	75	83	92	105	125	140	160	190	210	240	270
CCW	DA	0.6	0.7	0.7	0.8	1.0	1.3	2.4	2.5	3.9	4.5	5.5	8.4	11.0
CCVV	SR	0.7	0.7	0.9	1.4	2.1	3.2	4.3	4.6	4.8	5.7	8.4	16.0	18.0
CW	DA	0.5	0.6	0.6	0.7	0.8	1.3	1.8	2.1	2.6	3.4	4.5	7.3	8.5
CVV	SR	0.5	0.6	0.6	0.7	0.7	0.8	1.1	1.3	1.7	3.4	4.5	5.0	6.0

Note:

Speeds are measured at Air Pressure: 80 psig SR Spring No. 10 (5x5)

Interface Specification



Drive and Flange to ISO 5211 configuration for easy direct mount onto a valve or connection with standardized mounting hardware.



The NAMUR Drive Pinion and NAMUR top mounting connection for direct installation of accessories such as Limit Switch and Positioner.



Air supply connection is designed in accordance with NAMUR Standard to install solenoid valve.

Quality Assurance

- All actuators are manufactured in a registered ISO 9001-2000 facility
- All actuators are 100% inspected and tested in factory
- Each actuator is marked with a unique serial number for full traceability.

Amresist can also provide valve automation accessories, including:

- Limit Switches
- Solenoid Valves
- Positioners
- Mounting Hardware

Torque Range at 80 Psig Air Pressure:

Double Acting: 115 - 28,500 lbf-in Spring Return: 50 - 16,500 lbf-in

Cycle Life: up to 1 million cycles

Other Series of Actuators

A Series Actuator

Pistons and Fasteners Model A-DA/SR46-160 Torque: up to 6500 lbf-in for DA

Stainless Steel Body, Pinion,





B Series Actuator

Aluminum Body, Ends, Wide Range of Selection Model B-DA32-400, SR45-400 Torque: up to 78000 lbf-in for DA

63700 lbf-in for SR



Represented by:

